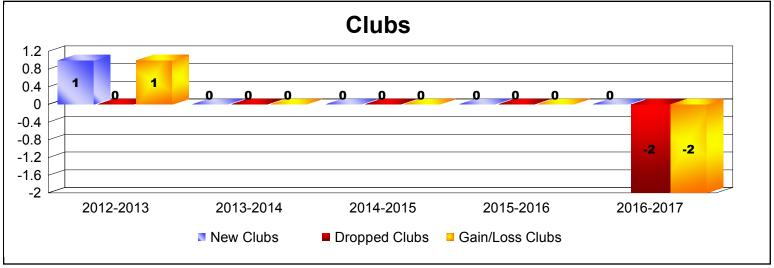
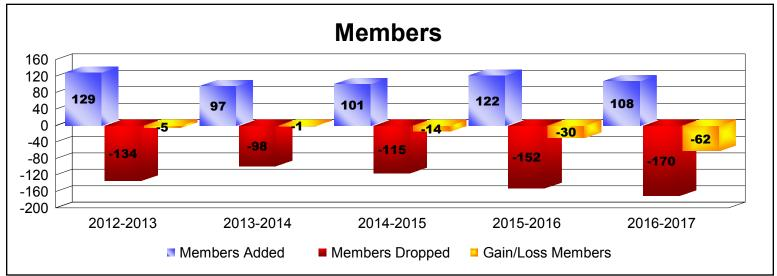
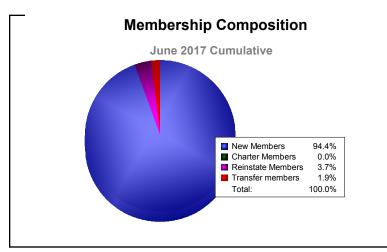
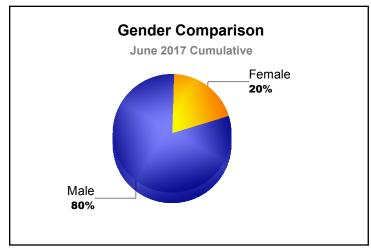
District 9 NE As of June 2017 Cumulative

Year	New Clubs	Dropped Clubs	Gain/ Loss Clubs	New Members	Charter Members	Reinstate Members	Transfer Members	Total Member Added	Total Members Dropped	Gain/ Loss Members
2012-2013	1	0	1	91	32	5	1	129	-134	-5
2013-2014	0	0	0	90	2	3	2	97	-98	-1
2014-2015	0	0	0	96	0	1	4	101	-115	-14
2015-2016	0	0	0	113	1	3	5	122	-152	-30
2016-2017	0	-2	-2	102	0	4	2	108	-170	-62
Average	0	0	0	98	7	3	3	111	-134	-22









MBR0065 Page 1 of 1 7/21/2017 12:50:58PM